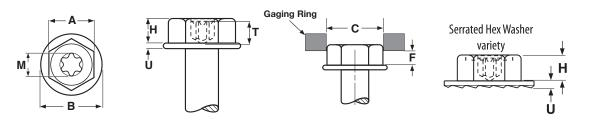
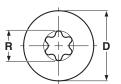
## **SELF- TAPPING SCREWS**

## Hex Washer Six-Lobe Serrated Pan Six-Lobe

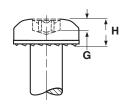
## **HEAD DIMENSIONS**



SIX-LOBE HEX WASHER HEADS FOR TAPPING SCREWS B18.6.3-2013														
	Α		С	СН		В		ι	м		Beyond Gaging Po	Т		
Nominal Size	Width Across Flats		Width Across Corners	Head Height		Washer Diameter		Washer Thickness		Recess Diameter		Rec Penet Gaging	ration	Six-Lobe Driver Size
	Max	Min	Min	Max	Min	Max	Min	Max	Min	Ref	Min	Max	Min	
6	.250	.244	.272	.093	.080	.328	.302	.025	.015	.132	.048	.055	.045	T15
8	.250	.244	.272	.110	.096	.348	.322	.031	.019	.155	.058	.070	.055	T20
10	.312	.305	.340	.120	.105	.414	.384	.031	.019	.178	.063	.075	.060	T25
12	.312	.305	.340	.155	.139	.432	.398	.039	.022	.200	.083	.085	.070	T27
14	.375	.367	.409	.190	.172	.520	.480	.050	.030	.221	.103	.100	.085	T30
1/4	.375	.367	.409	.190	.172	.520	.480	.050	.030	.221	.103	.100	.085	T30
5/16	.500	.489	.545	.230	.208	.676	.624	.055	.035	.266	.125	.120	.105	T40
3/8	.562	.551	.614	.295	.270	.780	.720	.063	.037	.312	.162	.145	.130	T45







SIX-LOBE SERRATED PAN HEADS Based on ASME B18.6.3-2013										
Screw Size	I	C	ŀ	4	R	G				
		Head Din	nensions		Re					
	Head D	iameter	Head	Height		Gauge	(Fallaway)	Driver Size		
	Max	Min	Мах	Min	Ref	Penetration Min	Max Penetration			
6	.270	.256	.097	.087	.132	.045	.026	T15		
8	.322	.306	.115	.105	.155	.055	.031	T20		
10	.373	.357	.133	.122	.178	.070	.036	T25		
12	.425	.407	.151	.139	.200	.070	.040	T27		
1/4	.492	.473	.175	.162	.221	.085	.044	T30		

This page prints with a watermark